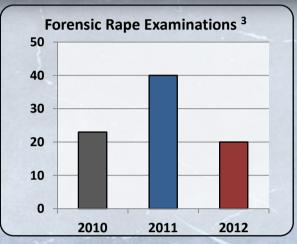
Victims Needs Assessment

Lebanon County

Victim Compensation Claims by Type of Crime, 2010 to 2012 ²						
Subject	2010			Change 2010 to 2012		
Total Claims	50	47	49	-2.0%		
Murder	2	5	6	200.0%		
DV Murder	1	5	3	200.0%		
Rape	4	7	5	25.0%		
DV Sexual Assault	0	0	0	0.0%		
Robbery	0	0	1	0.0%		
Assault	37	26	23	-37.8%		
DV Assault	8	2	1	-87.5%		
DUI Crash	3	0	6	100.0%		
Stolen Cash	2	2	2	0.0%		
Other	2	7	6	200.0%		

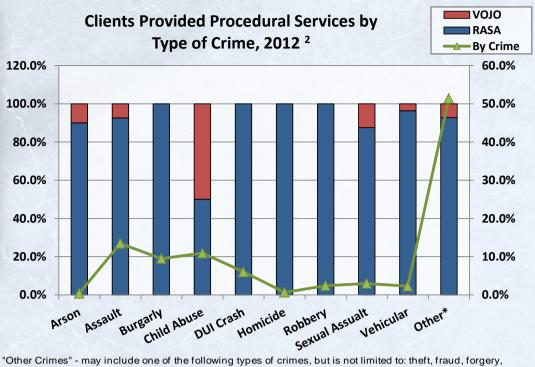


Index Offenses: 2011 ¹					
Subject Total Percent					
Index Offense	830	-			
Violent Crime	127	100.0%			
Murder	3	2.4%			
Rape	7	5.5%			
Robbery	29	22.8%			
Agg Assault	88	69.3%			
Property Crimes	703	100.0%			
Burglary	91	12.9%			
Larceny Theft	594	84.5%			
MVT	14	2.0%			
Arson	4	0.6%			
* Domestic Violence offenses appear in multiple categories					

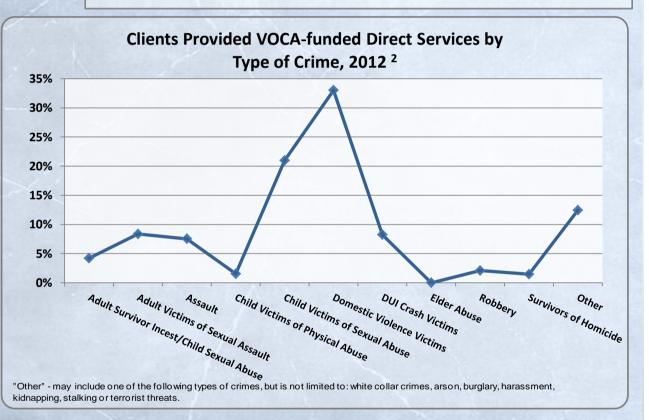
Domestic Violence Programs, 2011-12 ⁴			
Type Service	Totals		
# of People Served	1,086		
Hours of Service	3,243		
Shelter Days	6,050		
Hotline Calls	1,978		

Sexual Violence Programs, 2011-12 ³				
Type Service	Totals			
# of People Served	412			
Hours of Service	2,096			
Hotline Calls	1,662			

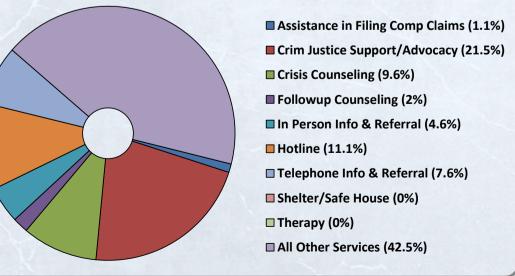




"Other Crimes" - may include one of the following types of crimes, but is not limited to: theft, fraud, forgery, counterfeiting, embezzlement, receiving stolen property or criminal mischief. Domestic Violence offenses appear in multiple categories



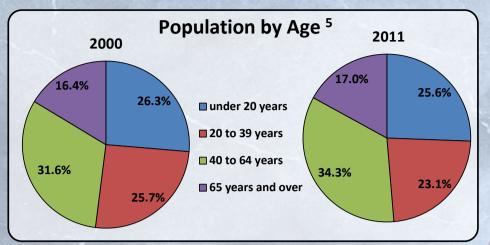
Services Provided Through VOCA Funding 2012²



Profile Prepared by the Pennsylvania State Data Center November 2013

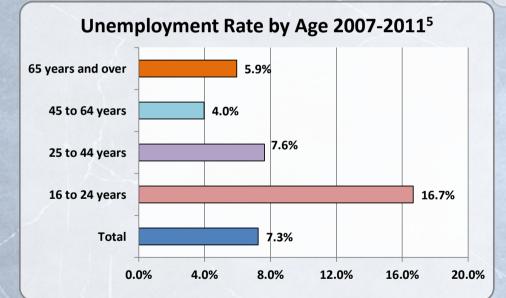
Victims Needs Assessment

Lebanon County



Race and Ethnicity, 2000 to 2010					
Subject	2000	2010	Change 2000 to 2010		
Subject			Number	Percent	
Total Population	120,327	133,568	13,241	11.0%	
White Alone	113,662	121,566	7,904	7.0%	
Black Alone	1,548	2,885	1,337	86.4%	
Other Races	5,117	9,117	4,000	78.2%	
Hispanic	5,969	12,410	6,441	107.9%	
	Subject Total Population White Alone Black Alone Other Races	Subject2000Total Population120,327White Alone113,662Black Alone1,548Other Races5,117	Subject20002010Total Population120,327133,568White Alone113,662121,566Black Alone1,5482,885Other Races5,1179,117	Subject 2000 2010 Change 20 Total Population 120,327 133,568 13,241 White Alone 113,662 121,566 7,904 Black Alone 1,548 2,885 1,337 Other Races 5,117 9,117 4,000	

Poverty Status, 2007-2011 ⁵					
	Population for whom	Below Poverty Level			
Subject	Poverty is Determined	Number	Percent		
All people	128,590	12,296	9.6%		
under 18 years	30,090	4,367	14.5%		
18 and over	98,500	7,929	8.0%		
65 years and over	21,005	1,438	6.8%		
Male	62,910	5,113	8.1%		
Female	65,680	7,183	10.9%		



Linguistic Isolation, 2007-2011 ⁵

	Subject	Number	Percent
3	Population 5 years and over	51,899	100.0%
2	Speak English only	46,237	89.1%
	Speak Spanish:	3,611	7.0%
3	Speak English "very well"	2,755	5.3%
	Speak English less than "very well"	856	1.6%

¹ PA State Police - Uniform Crime Report

² Pennsylvania Commission on Crime and Delinquency

³ Pennsylvania Coalition Against Rape

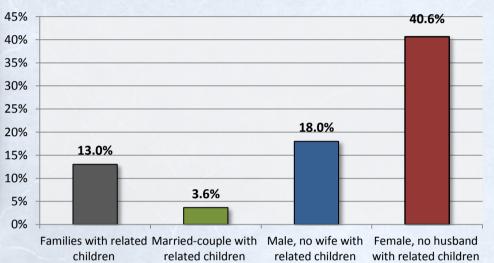
⁴ Pennsylvania Coalition Against Domestic Violence

⁵ U.S. Census Bureau

a



	Poverty Status				
Families	with	Children,	2007-2011	5	



Nativity, 2007-2011 ⁵						
Subject	Number	Percent				
Total Population	132,550	-				
Native	128,485	100.0%				
Born within State of Residence	106,358	82.8%				
Born outside State of Residence	17,940	14.0%				
Born outside United States	4,187	3.3%				
Foreign Born	4,065	100.0%				
Naturalized U.S. Citizen	2,504	61.6%				
Not a U.S. Citizen	1,561	38.4%				

Grandparents as Caregivers: 2007-2011 ⁵				
Subject	Number	Percent		
Total	1,752	-		
Grandparent responsible for own grandchildren under 18 years:	571	32.6%		
Householder or spouse with no parent of grandchildren present:	172	9.8%		
30 to 59 years	58	3.3%		
60 years and over	114	6.5%		
Other grandparents:	399	22.8%		
30 to 59 years	324	18.5%		
60 years and over	75	4.3%		
Grandparent not responsible for own grandchildren under 18 years:	1,181	67.4%		
30 to 59 years	567	32.4%		
60 years and over	614	35.0%		

Profile Prepared by the Pennsylvania State Data Center November 2013