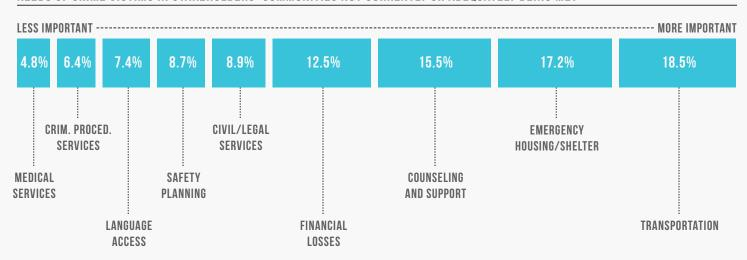
# **VSAC VICTIM NEEDS SURVEY RESULTS**

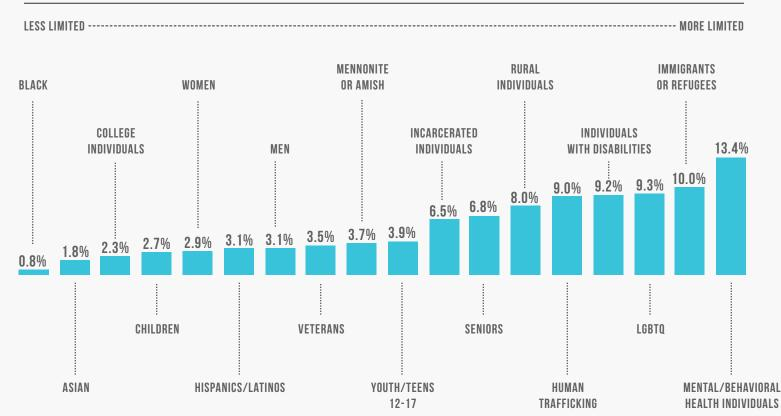
PENNSYLVANIA COMMISSION ON CRIME AND DELINQUENCY

#### NEEDS OF CRIME VICTIMS IN STAKEHOLDERS' COMMUNITIES NOT CURRENTLY OR ADEQUATELY BEING MET



Sources: Missing Stakeholder (n=198), District Attorney (n=20), Org. Capacity Building (n=107), Children & Youth (12) Note: Total n=337. Respondents ranked top 5. Nonresponses removed. Data weighted and aggregated into percentages. Sample Interpretation: "Transportation" accounted for 18.5% of the needs of victims not currently/adequately being met.

## CRIME VICTIMS IN STAKEHOLDERS' COMMUNITIES FOR WHICH THERE ARE LIMITED OR NO SERVICES AVAILABLE

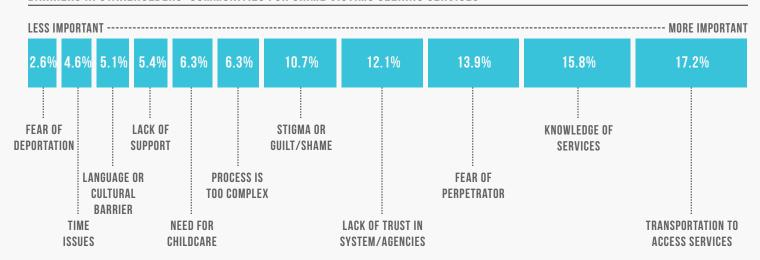


Sources: Missing Stakeholder (n=198), District Attorney (n=20), Org. Capacity Building (n=107), Children & Youth (17) Note: Total n=338. Respondents ranked top 5. Nonresponses removed. Data weighted and aggregated into percentages. Sample Interpretation: LGBTQ accounted for 9.3% of selected victims for which little to no services exist in communities.

## **VSAC VICTIM NEEDS SURVEY RESULTS**

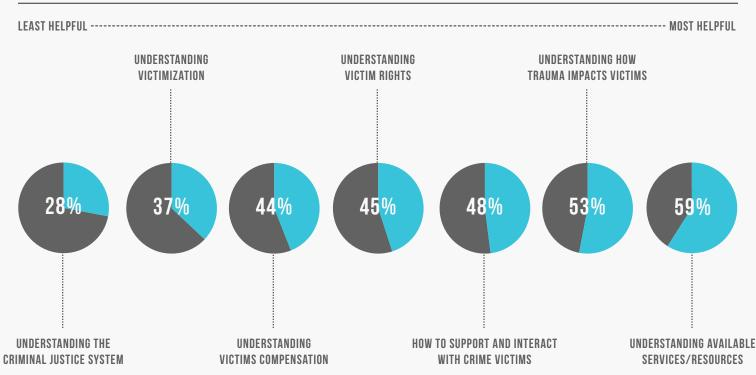
PENNSYLVANIA COMMISSION ON CRIME AND DELINQUENCY

### BARRIERS IN STAKEHOLDERS' COMMUNITIES FOR CRIME VICTIMS SEEKING SERVICES



Sources: Missing Stakeholder (n=211), District Attorney (n=25), Children & Youth (n=17) Note: Total n=253. Respondents selected top 3. Nonresponses removed. Data weighted and aggregated into percentages. Sample Interpretation: "Transportation to Access Services" accounted for 17.2% of selected barrier responses.

## TYPES OF TRAINING RELATED TO UNDERSTANDING VICTIMIZATION THAT WOULD BE HELPFUL



Sources: Missing Stakeholder (n=209), District Attorney (n=23), County VOJO Services (n=54), Children & Youth (n=18) Note: Total n=304. Respondents allowed unlimited selections. Nonresponses removed. Data aggregated into percentages. Sample Interpretation: 37% of all respondents selected "Understanding Victimization" as being a helpful training.